Enter Hungary Guide

https://enterhungary.gov.hu/eh/

ELTE Department of Erasmus+ and International Programmes 2025

visa@elte.hu

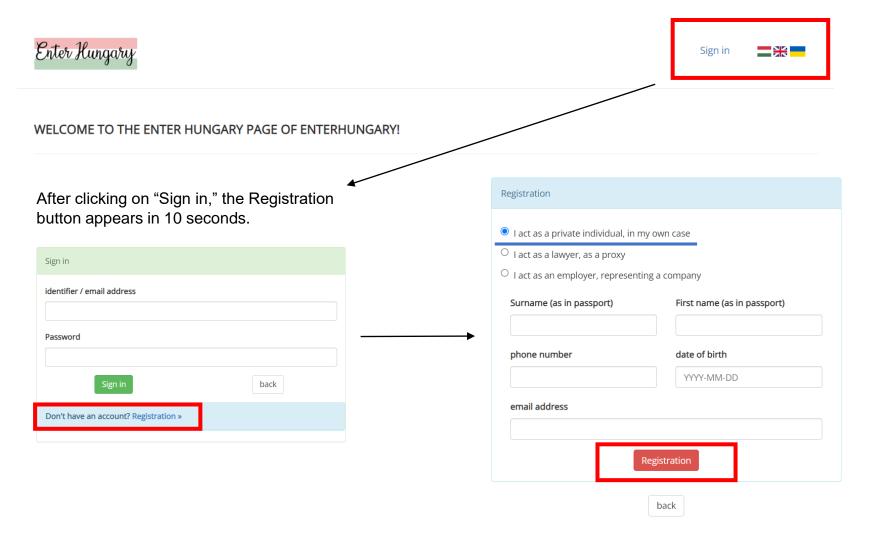
Outline

(Please make sure to read the slides relevant to your application)

- 1. How to create an account?
- 2. Submission of Registration Certificate of an EEA citizen
- 3. Submission of request for residence permit for the purpose of study
- 4. Submission of request for extension of residence permit for the purpose of study
- 5. Announcement in case of student mobility
- 6. Change of accommodation

All of your cases appear in the opening page – case number starts with 'EH'

1. Creating an account



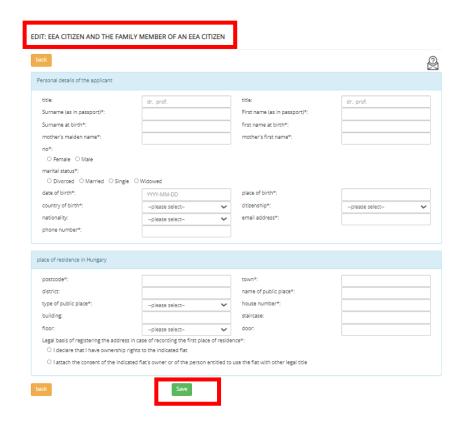
After clicking on the Registration button, you will receive an email with a link, click on it and set your password. After setting your password, your account is created, and you can sign in and start the application/extension process.

2. Registration Certificate of an EEA citizen

Click on new application → EEA citizen and the family member of an EEA citizen → Registration certificate of an EEA citizen



If you finished, click on save.



- 1. Click on edit and fill out the required information. 2. Click on Registration certificate of an EEA citizen and fill out the required information. If you finished, click on save.
 - 3. Click on "file attachments" and upload the required documents.

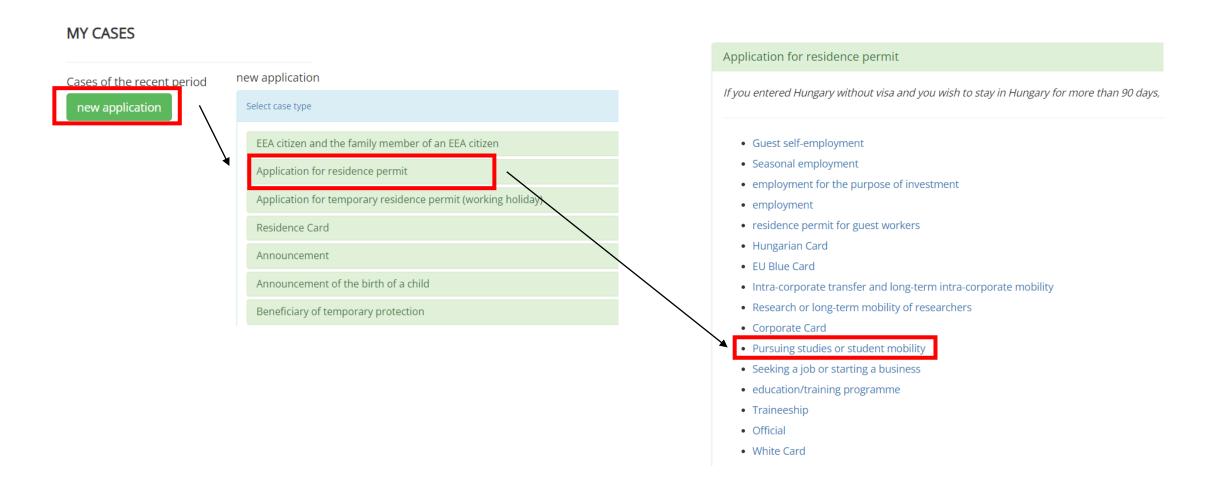


4. Don't forget to submit the application!



3. Residence permit for the purpose of study

Click on new application → Application for residence permit → Pursuing studies or student mobility



On the following slides you will find help to fill out the application form.

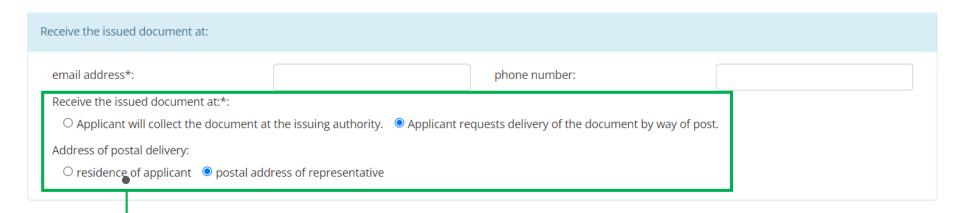
Not all questions are illustrated, only the ones that often cause confusion.

Fill the application for residence permit form!



Click on yes if you are

- state scholarship holder (Stipendium Hungaricum, SCYP, Diaspora, etc.)
- citizen of Ukraine or Belarus
 Click on **no** if you are
- self-paying student
- Erasmus/mobility student
- other

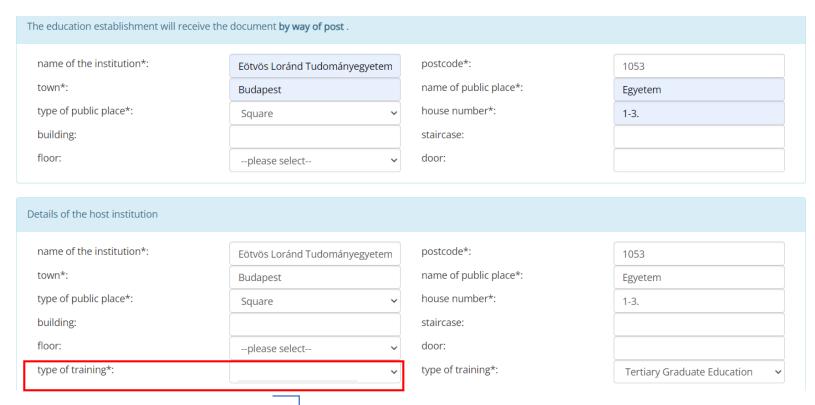


All residence permits for the purpose of study are sent to the address of the university by post. On the site there are still two options to choose from. Please select the second one as you can see in the example. Even if you click the option to collect the permit in person, it will still be sent to the university by post, according to the law.



Always choose "continuing studies" as the legal basis of the application.

Fill out the following section with the address of ELTE as written in the example. (You don't have to fill out the blank parts.)



In this section please choose "preparatory training" if you are participating in the language learning foundation programmes. In any other cases please select "undergraduate training".

Submit your application

- 1. Click on "pursuing studies or student mobility" and fill out the required information. If you're finished, click on save.
- 2. Click on "Notification of accomodation/change of accomodation" and fill out the required information. If you're finished, click on save.
- 3. Click on "file attachments" and upload the required documents.

APPLICATION FOR RESIDENCE PERMIT, STUDY OR STUDENT MOBILITY, NOTIFICATION OF ACCOMMODATION/CHANGE OF ACCOMMODATION



4.Do not forget to <u>submit</u> your application!



4. Extension of residence permit for the purpose of study

To apply for the extension of your residence permit, you need to fill the exact same form: *pursuing studies or student mobility*. Follow the instructions from slide 6! It is highly recommended to read about the deadlines of the extension here.

Please choose "yes" when asked about the extension of the residence permit.

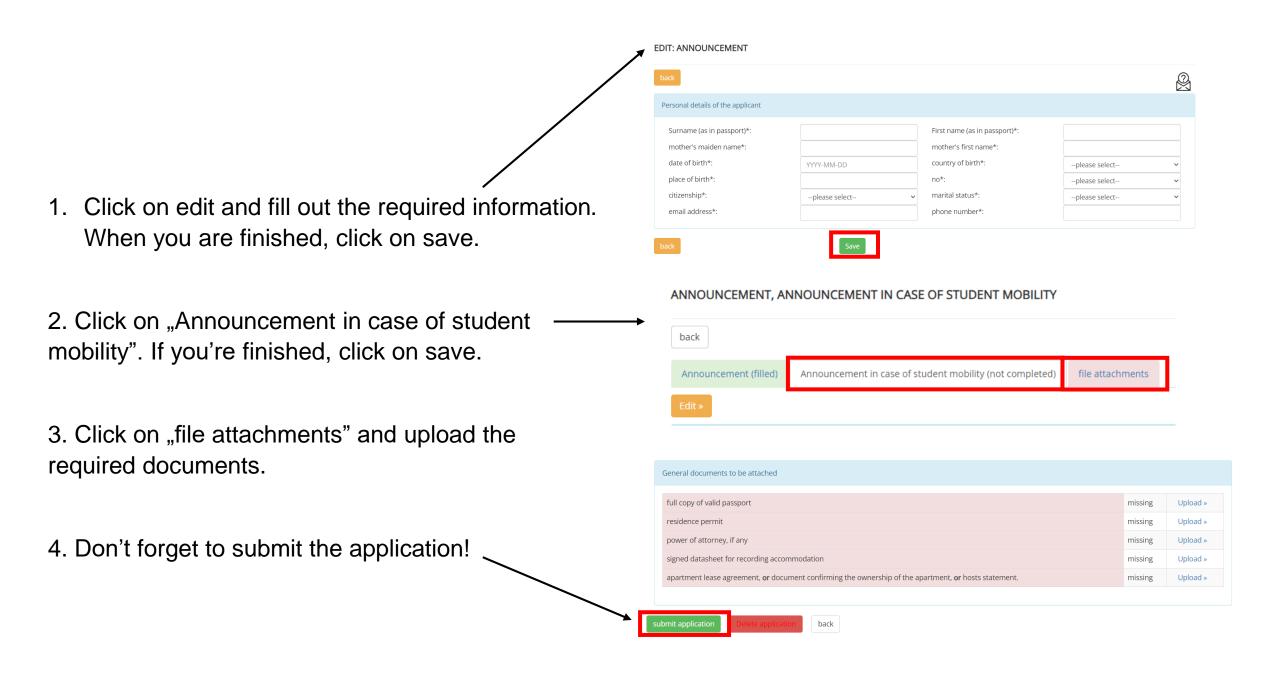


We would like to inform you, that a third country national, who possesses a residence permit issued before 01.01.2024., can apply for the issuance of new residence permit, under one of the legal titles of the new aliens policing law (Act XC. of 2023), based on the transitional provisions.

5. Announcement in case of student mobility

Click on New application → Announcement → Announcement in Case of Student Mobility

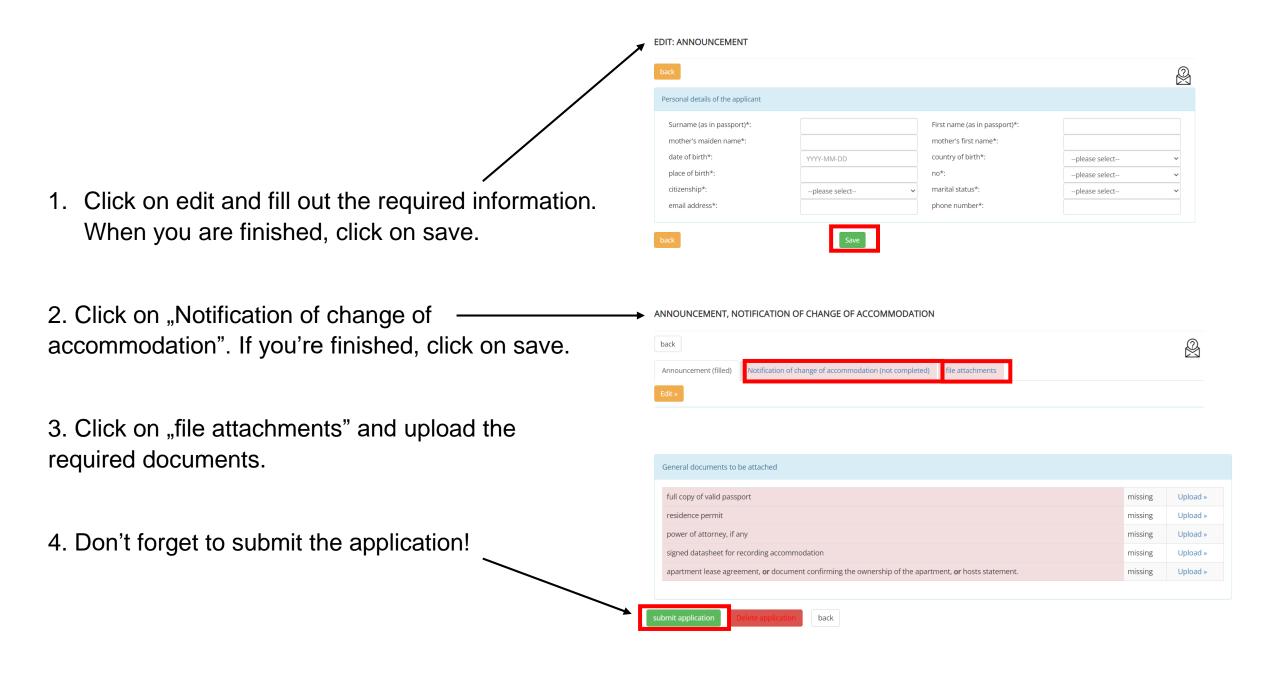




6. Change of Accommodation

Click on New application → Announcement → Notification of Change of Accommodation





In case of any questions, we are happy to help you!

Read our <u>website</u> for more information.

Write an e-mail to visa@elte.hu.